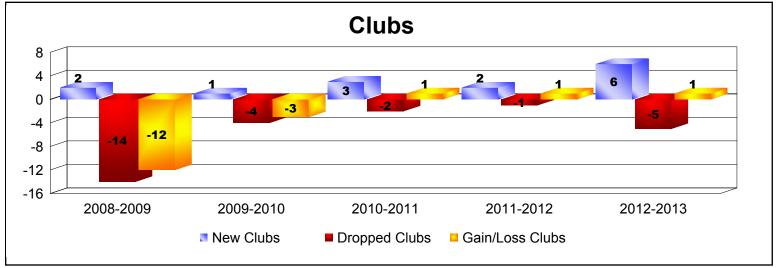
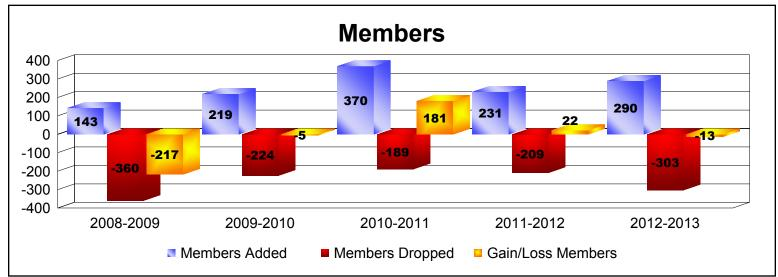
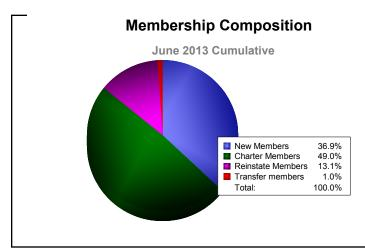
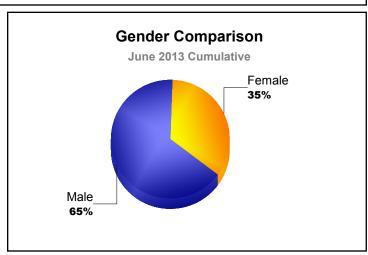
District B 4 As of June 2013 Cumulative

Year	New Clubs	Dropped Clubs	Gain/ Loss Clubs	New Members	Charter Members	Reinstate Members	Transfer Members	Total Member Added	Total Members Dropped	Gain/ Loss Members
2008-2009	2	-14	-12	85	54	1	3	143	-360	-217
2009-2010	1	-4	-3	139	26	52	2	219	-224	-5
2010-2011	3	-2	1	253	81	6	30	370	-189	181
2011-2012	2	-1	1	170	52	7	2	231	-209	22
2012-2013	6	-5	1	107	142	38	3	290	-303	-13
Average	3	-5	-2	151	71	21	8	251	-257	-6









MBR0065 Page 1 of 1 9/12/2013 11:21:33AM